# Feedback 2015-2016

# **Student Feedback Analysis**

# Table1.1 Problems faced during admission

Problems faced during admission	No. of Students
Information through various notices	39
Regarding college website	65
Regarding help desks in the college	78
Regarding payment of fee	23
No problem	507

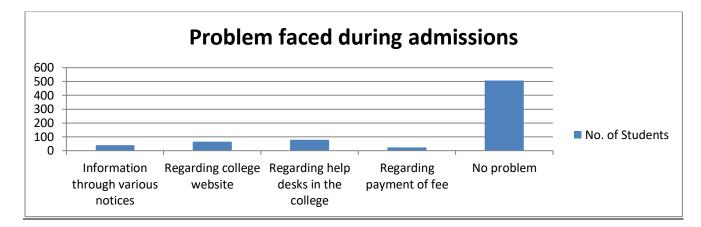


Figure: 1.1

## Table 1.2: Problems faced in library

Problems in library	No. of Students
Regarding library timings	108
Regarding library books	218
Regarding issue and return of books	90
Regarding RFID system	29
Regarding Internet connection	52
multiple problems(1 to 5)	182
No problems	29

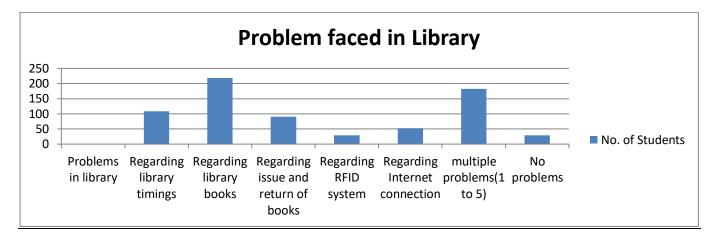
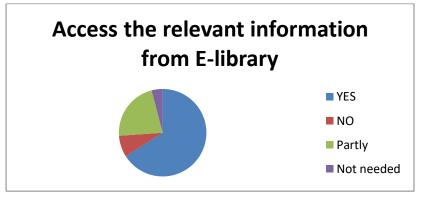


Figure: 1.2

### Table 1.3: Access the relevant information from E-library

Do you know how to access the relevant information from e-	
library?	No. of Students
YES	308
NO	37
Partly	103
Not needed	19





### Table 1.4: Working of the RFID system in Library

Do you know and understand the working of the RFID system installed in	No. of Students
the library?	No. of Students
NO	65
YES	402

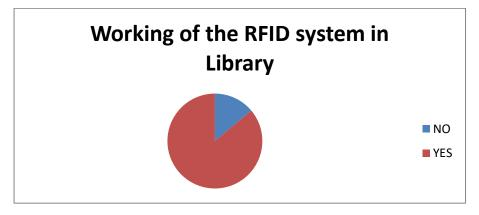


Figure: 1.4

# **Table 1.5: Problems faced in Teaching**

Problem in teaching	No. of Students
YES	143
NO	435

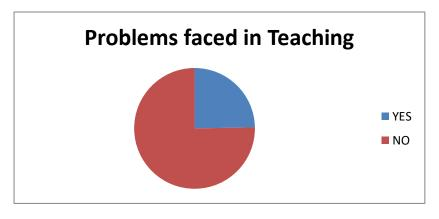
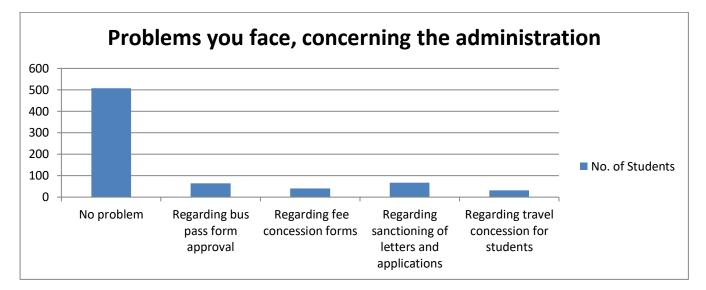


Figure: 1.5

# Table 1.6: Problems you face, concerning the administration?

Problems you face, concerning the administration?	No. of Students
No problem	508
Regarding bus pass form approval	65
Regarding fee concession forms	41
Regarding sanctioning of letters and applications	67
Regarding travel concession for students	32





### Table 1.7: Problems faced in relation to examinations

Problems do you face in relation to examinations?	No. of Students
No problem	52
Regarding admit card, clearance slip, examination fees	144
Regarding examination fees	12
Regarding clearance slip	197
Regarding result notifications	60

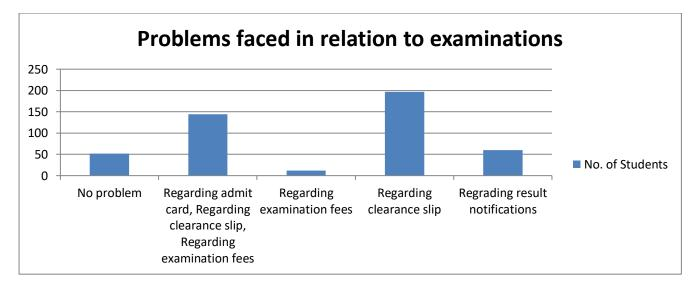


Figure: 1.7

#### Table 1.8: Problems in Practical

Problem in Practical	No. of Students
YES	117
NO	343

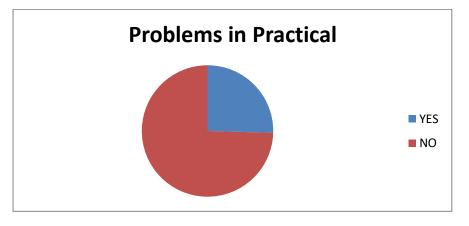
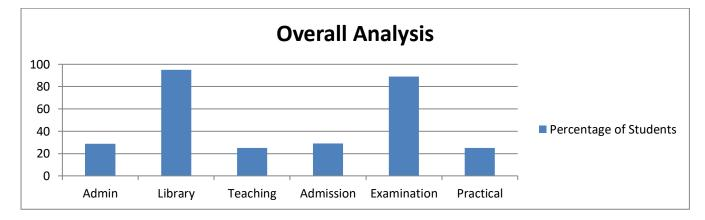


Figure: 1.8

# Table 1.9: Overall Analysis

Problems Faced	Percentage of Students
Admin	28.75
Library	95
Teaching	25
Admission	29
Examination	89
Practical	25

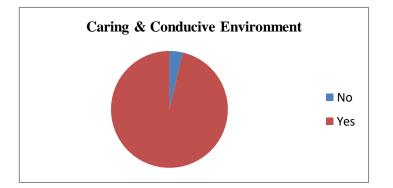




# **Parent Feedback Analysis**

# **Table 2.1: College Environment**

Is the college providing a caring and conducive environment?	Parents Participated
No	27
Yes	706





# Table 2.2: Academic Development

Is the college helping in the development of Academic Interest in the	
student?	Parents Participated
No	47
Yes	686

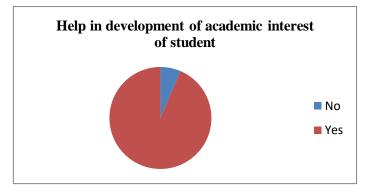


Figure: 2.2

### **Table 2.3: Regularity of Classes**

Are the theory classes held regularly?	Parents Participated
No	19
Yes	714

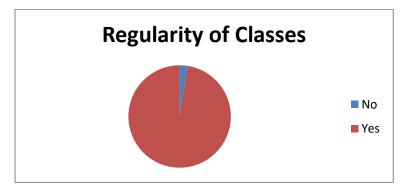


Figure: 2.3

**Table 2.4: Library Facilities** 

Whether proper library facilities are available in the college?	Parents Participated
No	54
Yes	679

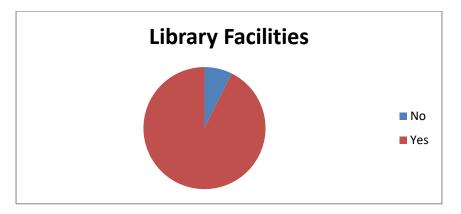
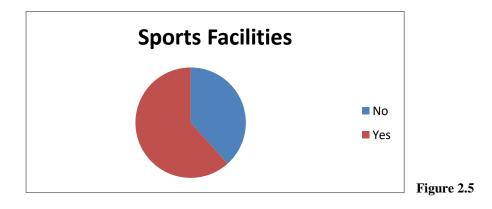


Figure: 2.4

Table	2.5:	<b>Sports</b>	Facilities
-------	------	---------------	------------

Whether enough Sport facilities are available in the college?	Parents Participated
No	281
Yes	452



Is the discipline in the college satisfactory?	Parents Participated
No	5
Yes	728

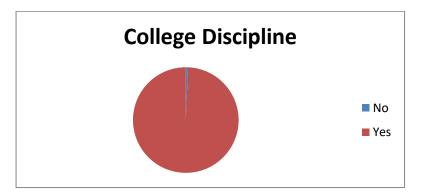


Figure: 2.6

**Table 2.7: Moral Values** 

Is the college aiding in building moral values in your daughter?	Parents Participated
no	24
yes	709





 Table 2.8: Research Orientation

Is the college helping in inculcating interest in Research?	Parents Participated
No	104
Yes	629

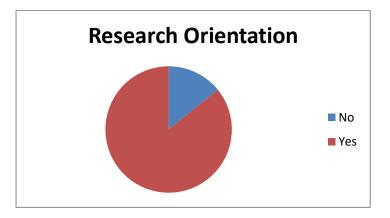
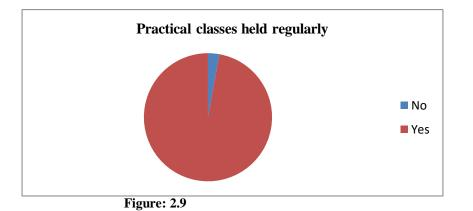


Figure: 2.8

# Table 2.9: Practical classes held regularly

Are the practical classes held regularly?	Parents Participated
No	21
Yes	712



# Table 2.10: Attendance is regularly updated on college website

Are you aware that the attendance of the students is regularly	
updated on the college website?	Parents Participated
No	107
Yes	626

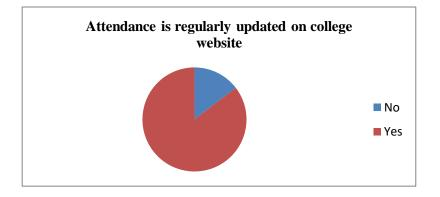
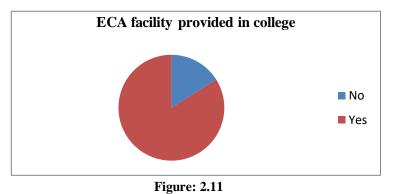


Figure: 2.10

 Table 2.11: ECA facility provided in college

Whether enough ECA facility is provided in the college?	Parents Participated
No	118
Yes	615



### Table 2.12: Improvements

In case, improvement is required in any of the above areas. Please specify.	Parents Participated
no improvement needed	62
no comment	618
suggestions	53

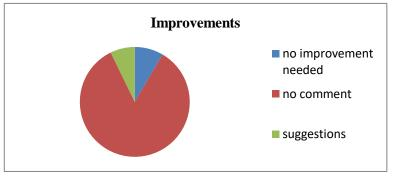


Figure: 2.12

# Table 2.13: Any contribution in academic or extracurricular activities in college

Can you contribute in any of the academic or extracurricular activities of the college?	Parents Participated
No	458
Yes	275

